SURFACE MOUNT SILICON DUAL, COMMON CATHODE SCHOTTKY RECTIFIER 6.0 AMP, 40 VOLT



www.centralsemi.com

# **DESCRIPTION:**

The CENTRAL SEMICONDUCTOR CSHD6-40C is a highly reliable silicon Schottky rectifier designed for use in all types of commercial, industrial, entertainment and automotive applications.

MARKING: FULL PART NUMBER



**MAXIMUM RATINGS:** (T<sub>C</sub>=25°C unless otherwise noted)

	SYMBOL		UNITS
Peak Repetitive Reverse Voltage	$V_{RRM}$	40	V
Average Rectified Forward Current (T <sub>C</sub> =120°C)	IO	6.0	Α
Peak Forward Surge Current, tp=10ms	I <sub>FSM</sub>	75	Α
Peak Repetitive Reverse Surge Current, tp=2.0µs	I <sub>RRM</sub>	1.0	Α
Critical Rate of Rise of Reverse Voltage	dv/dt	10,000	V/µs
Operating and Storage Junction Temperature	T <sub>J</sub> , T <sub>stg</sub>	-65 to +150	°C
Thermal Resistance	$\Theta$ JC	5.5	°C/W

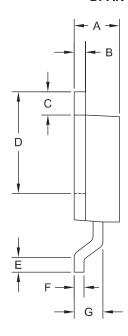
**ELECTRICAL CHARACTERISTICS PER DIODE:** (T<sub>C</sub>=25°C unless otherwise noted)

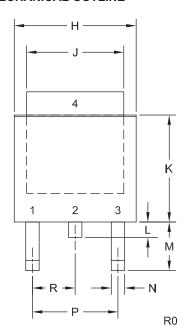
SYMBOL I <sub>R</sub>	TEST CONDITIONS VR=40V	<b>TYP</b> 32	<b>MAX</b> 100	<b>UNITS</b> μΑ
I <sub>R</sub>	V <sub>R</sub> =40V, T <sub>C</sub> =125°C	17.3	30	mA
$V_{F}$	I <sub>F</sub> =3.0A	0.50	0.65	V
$V_{F}$	I <sub>F</sub> =3.0A, T <sub>C</sub> =125°C	0.36	0.60	V
$V_{F}$	I <sub>F</sub> =6.0A	0.51	0.85	V
$V_{F}$	I <sub>F</sub> =6.0A, T <sub>C</sub> =125°C	0.48	0.80	V
СЈ	V <sub>R</sub> =0, f=1.0MHz	564		pF

SURFACE MOUNT SILICON **DUAL, COMMON CATHODE SCHOTTKY RECTIFIER** 6.0 AMP, 40 VOLT



# **DPAK CASE - MECHANICAL OUTLINE**



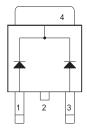


# LEAD CODE:

- 1) Anode 1
- 2) Cathode 3) Anode 2
- 4) Cathode

Pin 2 is common to the tab (4)

## MARKING: FULL PART NUMBER



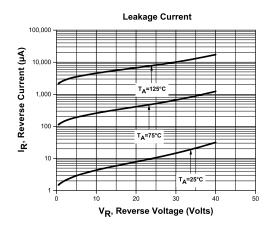
DIMENSIONS							
	INCHES		MILLIMETERS				
SYMBOL	MIN	MAX	MIN	MAX			
Α	0.083	0.108	2.10	2.75			
В	0.016	0.032	0.40	0.81			
С	0.035	0.063	0.89	1.60			
D	0.203	0.228	5.15	5.79			
E	0.020	-	0.51	-			
F	0.018	0.024	0.45	0.60			
G	0.051	0.071	1.30	1.80			
Н	0.248	0.268	6.30	6.81			
J	0.197	0.217	5.00	5.50			
K	0.209	0.245	5.30	6.22			
L	0.025	0.040	0.64	1.02			
M	0.090	0.115	2.30	2.91			
N	0.012	0.045	0.30	1.14			
Р	0.180		4.60				
R	0.090		2.30				
DPAK (REV: R0)							

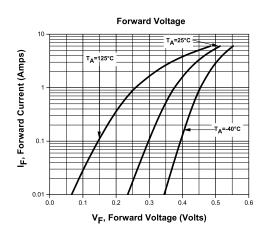
R11 (1-March 2016)

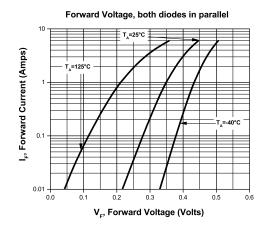
SURFACE MOUNT SILICON DUAL, COMMON CATHODE SCHOTTKY RECTIFIER 6.0 AMP, 40 VOLT

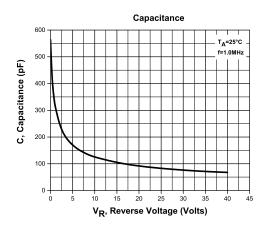


## TYPICAL ELECTRICAL CHARACTERISTICS





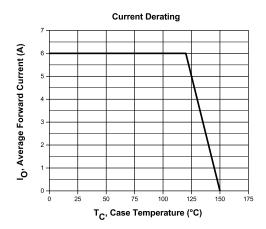




SURFACE MOUNT SILICON DUAL, COMMON CATHODE SCHOTTKY RECTIFIER 6.0 AMP, 40 VOLT



# TYPICAL ELECTRICAL CHARACTERISTICS



## **OUTSTANDING SUPPORT AND SUPERIOR SERVICES**



#### PRODUCT SUPPORT

Central's operations team provides the highest level of support to insure product is delivered on-time.

- Supply management (Customer portals)
- · Inventory bonding
- · Consolidated shipping options

- · Custom bar coding for shipments
- · Custom product packing

#### **DESIGNER SUPPORT/SERVICES**

Central's applications engineering team is ready to discuss your design challenges. Just ask.

- Free quick ship samples (2<sup>nd</sup> day air)
- Online technical data and parametric search
- SPICE models
- · Custom electrical curves
- Environmental regulation compliance
- · Customer specific screening
- · Up-screening capabilities

- · Special wafer diffusions
- · PbSn plating options
- Package details
- · Application notes
- · Application and design sample kits
- · Custom product and package development

#### **CONTACT US**

#### Corporate Headquarters & Customer Support Team

Central Semiconductor Corp. 145 Adams Avenue Hauppauge, NY 11788 USA

Main Tel: (631) 435-1110 Main Fax: (631) 435-1824

Support Team Fax: (631) 435-3388

www.centralsemi.com

Worldwide Field Representatives:

www.centralsemi.com/wwreps

**Worldwide Distributors:** 

www.centralsemi.com/wwdistributors

For the latest version of Central Semiconductor's LIMITATIONS AND DAMAGES DISCLAIMER, which is part of Central's Standard Terms and Conditions of sale, visit: www.centralsemi.com/terms

(000)www.centralsemi.com